

## WPPA 2021 WISCONSIN PUBLIC SURVEY



Since 2013, the Wisconsin Professional Police Association has been the only law enforcement group in the country to consistently commission objective public polling on issues related to policing in our communities. As Wisconsin's largest law enforcement group, we have undertaken this effort out of a genuine desire to better understand the communities we serve and a commitment to be part of the solution to the problems that we collectively face as a state. Conducted annually by the St. Norbert College Strategic Research Institute, the WPPA's polling has helped us take a leading and constructive role in the public dialogue on these issues.

The WPPA's 2021 statewide survey – our 9th consecutive – comes on the heels of one of the most traumatic and divisive years in our nation's history. Events such as the deaths of George Floyd and Breonna Taylor, the shooting of Jacob Blake, and a contentious presidential election all served to make the issues surrounding policing more intense and polarizing than ever before.

As calls for major police reform pervade every level of government, this year's survey effectively pierces the divisive rhetoric which often suggests that supporting the cause for social justice and supporting the police are mutually exclusive. While both illustrative and concerning, the results of the WPPA's 2021 poll shed some much-needed light on the public's views towards law enforcement and the type of policing they want to see from their local agencies.

## **KEY FINDINGS**

COMMUNITY ASSESSMENT			
<b>RATE YOUR COMMUNITY 29%</b> EXCELLENT 53%	GOOD	14% POOR	
PRIORITIES	"High	Priority"	
KEEPING COMMUNITIES SAFE FROM CRIME WHITE 65% NON-WHITE 69%	6	6%*	
IMPROVING EDUCATION	5	6%	
MAINTAINING ROADS AND HIGHWAYS	5	6%	
IMPROVING LOCAL ECONOMY	5	5%	
HOLDING THE LINE ON TAXES AND GOV'T SPENDING	4	9%	
PROTECTING THE ENVIRONMENT	4	8%	

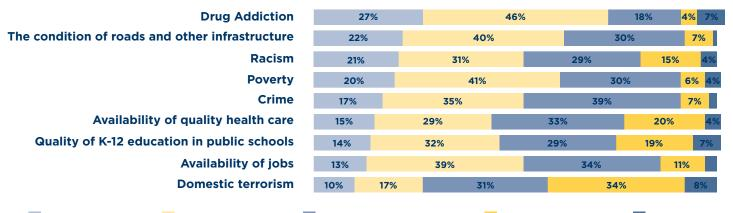
This is the **9th consecutive year** "Keeping Communities Safe from Crime" has been the #1 priority for residents polled

COMPARED TO 5 YEARS AGO, IS YOUR COMMUNITY LESS SAFE, THE SAME OR SAFER?



## **PERSPECTIVE - CONTEXT**



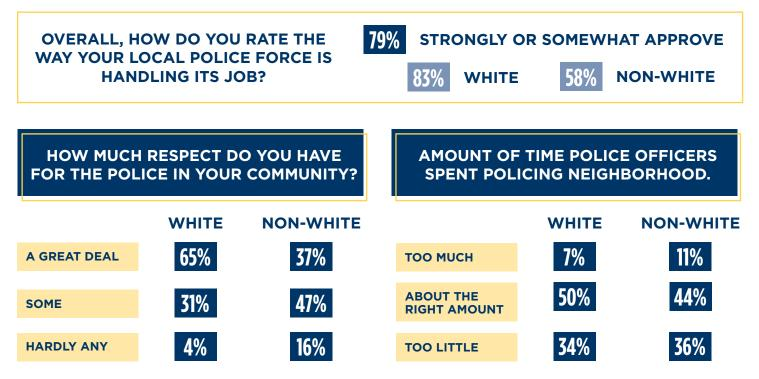


🗖 Extreme Problem 🚽 Moderate Problem 📕 Not Too Big of a Problem 🚽 Not at all a Problem 📕 Not Sure

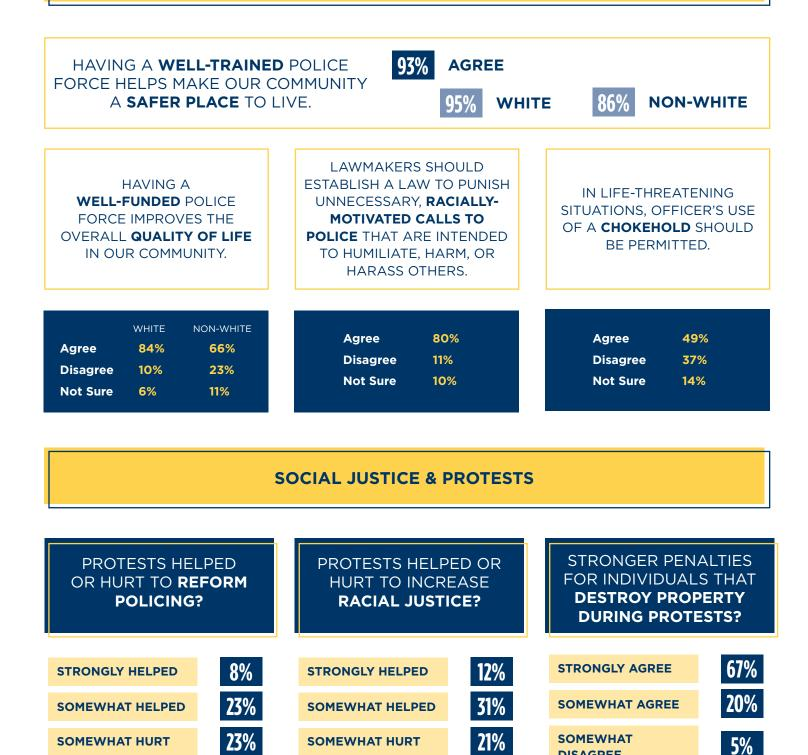
#### **RACISM IS AN "EXTREME PROBLEM" AMONG**

- AGE 18-34 (33%) & 35-44 (31%)
- NON-WHITES (45%) VS. WHITES (15%)
- COMMUNITIES WITH POPULATIONS OF 150,000 OR MORE (32%)

## POLICE APPROVAL RATINGS



## STATEMENTS ABOUT POLICING



**STRONGLY HURT** 

**NOT SURE** 

32%

14%

**STRONGLY HURT** 

**NOT SURE** 

DISAGREE

STRONGLY

DISAGREE

3%

28%

10%

I SUPPORT <b>REDUC</b> <b>MY POLICE</b> <b>DEPARTMENT'S BU</b> TO INCREASE SPEN IN SOCIAL PROGR SUCH AS MENTA HEALTH SERVICES THOSE TO ADDR HOMELESSNES	DGET NDING AMS, AL AND ESS	I SUPPORT INCREASING SPENDING FOR SOCIAL PROGRAMS, BUT NOT AT THE EXPENSE OF MY POLICE DEPARTMENT.		I SUPPORT <b>INCREASING LOCAL TAXES</b> FOR SPECIALLY-TRAINED <b>MENTAL HEALTH</b> <b>OFFICERS.</b>	
STRONGLY/ SOMEWHAT SUPPORT	42%	STRONGLY/ SOMEWHAT SUPPORT	66%	STRONGLY/ SOMEWHAT SUPPORT	59%
SOMEWHAT/ STRONGLY OPPOSE	49%	SOMEWHAT/ STRONGLY OPPOSE	25%	SOMEWHAT/ STRONGLY OPPOSE	32%

## **RACE AND POLICE VIOLENCE**

# POLICE **VIOLENCE AGAINST BLACKS** OR AFRICAN AMERICANS IN WISCONSIN.

	WHITE	NON-WHITE
EXTREMELY SERIOUS	21%	<b>46%</b>
MODERATELY SERIOUS	<b>30%</b>	27%
NOT TOO SERIOUS	24%	17%
NOT AT ALL SERIOUS	17%	<b>6%</b>

#### IN YOUR COMMUNITY, DO YOU FEEL THAT **DEATHS OF AFRICAN AMERICANS** AND OTHER MINORITIES BY POLICE OFFICERS ARE ISOLATED INCIDENTS OR A SIGN OF A BROADER PROBLEM BETWEEN AFRICAN AMERICANS, MINORITIES, AND POLICE?

	WHITE	NON-WHITE
ISOLATED INCIDENTS	<b>57%</b>	27%
A BROADER PROBLEM	31%	<b>55%</b>
NOT SURE	12%	18%

## HOW MUCH OF A PROBLEM DO YOU FEEL **RACISM** IS IN OUR SOCIETY?

	WHITE	NON-WHITE
A MAJOR PROBLEM	33%	<b>56%</b>
SOMEWHAT OF A PROBLEM	40%	<b>26%</b>
NOT MUCH OF A PROBLEM	18%	12%
NOT A PROBLEM	8%	3%

## POLICE VIOLENCE **AGAINST THE PUBLIC** IN WISCONSIN.

	WHITE	NON-WHITE
EXTREMELY SERIOUS	11%	30%
MODERATELY SERIOUS	24%	<b>34%</b>
NOT TOO SERIOUS	35%	24%
NOT AT ALL SERIOUS	25%	7%

## PERCEPTIONS

THE INDIVIDUALS <b>FATALLY SHOT</b> BY POLICE OFFICERS IN WISCONSIN LAST YEAR <b>WERE ARMED</b> WITH A WEAPON. 56% strongly agree or somewhat agree	REALITY 2020	LAW ENFORCEMENT OFFICERS IN WISCONSIN ARE BLACK, AFRICAN AMERICAN, OR A MEMBER OF A MINORITY GROUP.	REALITY 2020 42% of people
24% somewhat or strongly disagree 35% of non-white respondents agree that a majority of individuals fatally shot are armed.	100% were armed	47% 71% or somewhat agree 32% 19% somewhat or strongly disagree	shot by police were non-white

### **POLICY & REFORMS**

REQUIRING LAW ENFORCEMENT OFFICERS IN YOUR COMMUNITY TO WEAR BODY **VIDEO CAMERAS:** AN IMMEDIATE PRIORITY. SOMEWHAT OF A PRIORITY ...?



IMMEDIATE OR SOMEWHAT OF A PRIORITY

\* 60% Non-Whites considered body cameras an "Immediate Priority" vs. 44% Whites

**STRONGLY OR** WOULD YOU FAVOR OR OPPOSE 59% SOMEWHAT FAVOR **INCREASING LOCAL TAXES** TO PAY FOR BODY VIDEO CAMERAS FOR LAW **STRONGLY OR** 35% **ENFORCEMENT OFFICERS?** SOMEWHAT OPPOSE WOULD YOU FAVOR OR OPPOSE THE **STRONGLY OR** 75% STATE ESTABLISHING A LAW TO PROTECT SOMEWHAT FAVOR **OFFICERS FROM RETALIATION BY THEIR** AGENCIES FOR REPORTING POTENTIAL STRONGLY OR 13% SOMEWHAT OPPOSE INSTANCES OF EXCESSIVE FORCE?

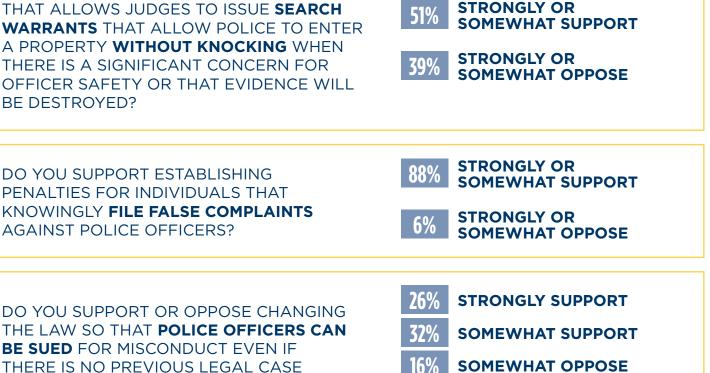
DO YOU SUPPORT OR OPPOSE THE LAW THAT ALLOWS JUDGES TO ISSUE SEARCH WARRANTS THAT ALLOW POLICE TO ENTER A PROPERTY WITHOUT KNOCKING WHEN THERE IS A SIGNIFICANT CONCERN FOR OFFICER SAFETY OR THAT EVIDENCE WILL **BE DESTROYED?** 

DO YOU SUPPORT ESTABLISHING

AGAINST POLICE OFFICERS?

WITH SIMILAR FACTS?

PENALTIES FOR INDIVIDUALS THAT



1% **STRONGLY OPPOSE** 

## **METHODOLOGY**

## AN ONLINE PANEL OF WISCONSIN ADULTS.

- Online survey dates were from February 11, 2021 to March 9, 2021.
- ▶ 1,001 members of the adult general public of Wisconsin completed the online survey.
- The survey represents a quota sample drawn from Wisconsin adults with access to the Internet.

The analyses are weighted to reflect the age, race/ethnicity, income, education, and gender demographic profile of the state of Wisconsin.

All questions were cross tabulated with the various demographic groups; only differences at the .05 level are reported. Group differences at the .05 level suggests that we can be 95% sure that the association between two values did not occur by chance only.

For analysis, race and ethnicity are combined into the following categories: White non-Hispanic, Black non-Hispanic, Asian non-Hispanic, Native American, Hispanic, and Other non-Hispanic. The sample is then separated into two groups: White non-Hispanic, referred to as White, and Non-White

## **ONLINE SURVEY QUALITY**

All panel respondents are recruited from multiple sources and vetted for quality. Criteria for exclusion include:

Random responses

- Illogical or inconsistent response patterns
- High frequency of non-response
- Rapid survey completion

Panel members have their identity verified and are routinely vetted for quality and engagement. All survey respondents for this sample were recruited by email.